Impact of SJR & South Delta Flow Diversions on Water Quality G. Fred Lee, PhD, DEE and Anne Jones-Lee, PhD G. Fred Lee & Associates (*) El Macero, CA ph: 530-753-9630 (*) www.gfrelee.com (*) gfredlee@aol.com January 2005

Began Review SJR Low-DO Problem Spring 1999

- Supported by CVRWQCB & DeltaKeeper Directed Funds
- Flow SJR DWSC Available Since 1995 When SJR Garwood Monitoring Station Established
- DWR Monitoring of DO in SJR DWSC at RRI & Via San Carlos D1641 Cruises in DWSC

Findings:

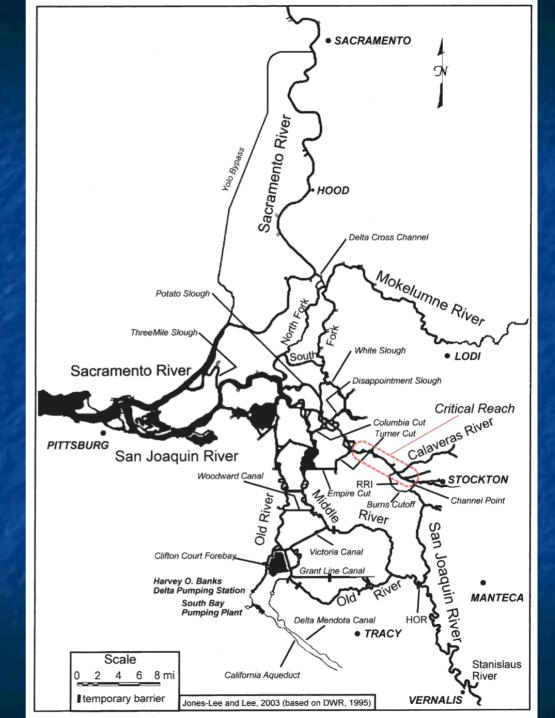
- High SJR DWSC Flow -- No DO WQO Violations
- Low SJR DWSC Flow -- Frequent DO WQO Violations

[Presentation to CA Water Resources Control Board, D1641 Water Rights Review]

Abbreviations/Definitions

•	CVP	Central Valley Project (Tracy Pumps) (Federal)
•	CVRWQCB	Central Valley Regional Water Quality Control Board
	CWA	Clean Water Act
	DIP	Delta Improvement Package
	DO	Dissolved Oxygen
	DWR	CA Department of Water Resources
	DWSC	Deep Water Ship Channel
•	HOR	Head of Old River
•	RRI	Rough & Ready Island Monitoring Station
•	San Carlos	DWR Cruise Boat Used in Delta for Water Quality Monitoring
•	SJR	San Joaquin River
•	SJR DWSC Flow	Net Flow of the SJR in DWSC at Stockton
•	SWP	State Water Project (Banks Pumps) (State)
-	SWRCB	State Water Resources Control Board
-	TMDL	Total Maximum Daily Load
•	WQO	Water Quality Objective

Sacramento River San Joaquin River Delta



Origin of Low-DO Problem in SJR DWSC

Oxygen Demand Loads from

- City of Stockton Ammonia
- SJR Watershed Agriculture Nutrients That Develop into Algae That Die & Decompose in DWSC

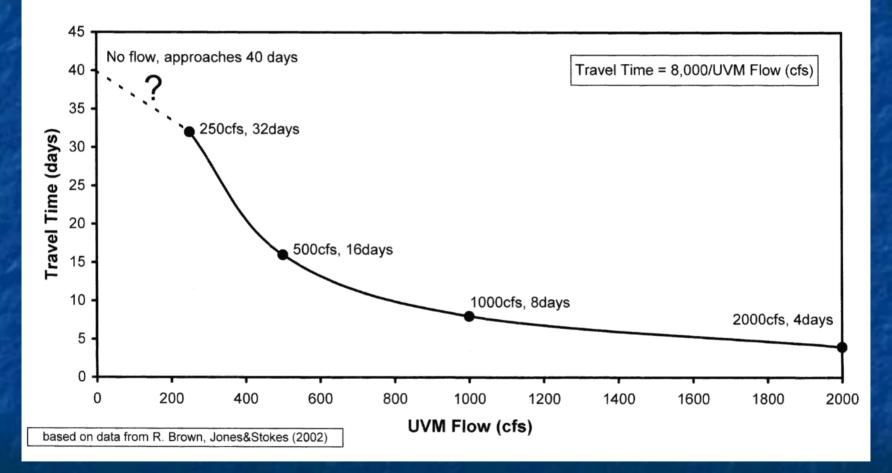
Development of Deep Water Ship Channel / Port of Stockton & Its Continued Maintenance

Impact of Both on DO Aggravated by Diversions of SJR Water That Leads to Low Flow in SJR DWSC

Long Travel Times in Critical Reach of DWSC

Oxygen Demand Loads Exerted in DWSC

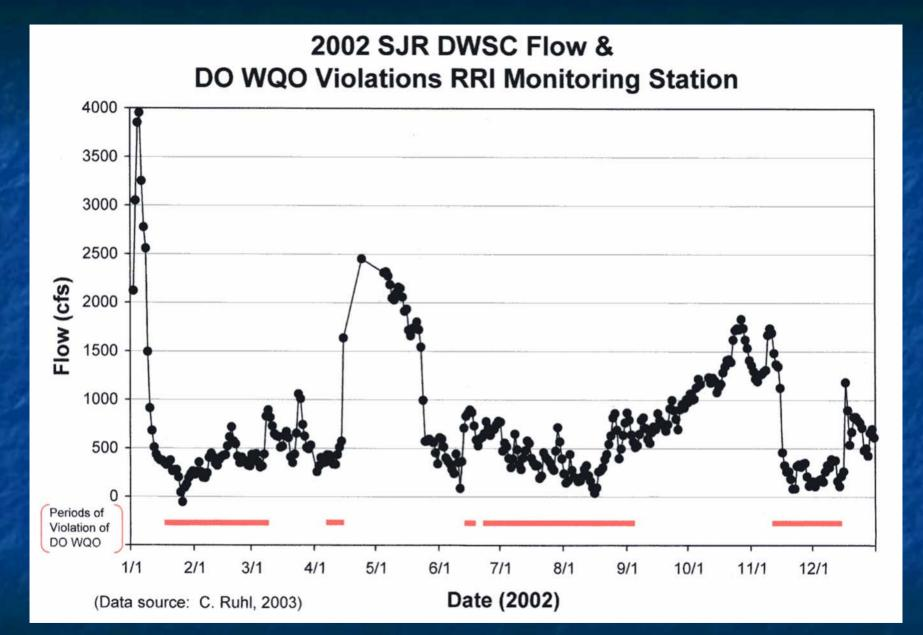
Travel Time: DWSC (Channel Point) to Turner Cut as a Function of SJR DWSC Flow



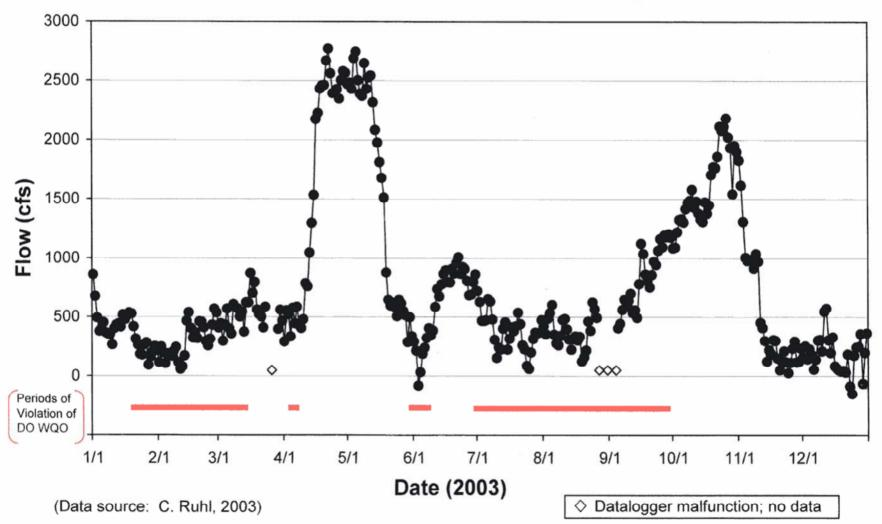
Observations

- SJR DWSC Flow > 1,500 cfs DO WQO Violations Did Not Occur
- Subsequently, Based on DWR DWSC DO and USGS Flow, 1999-2004 Data
 - Low SJR DWSC Flows Associated with Violations of DWSC Water Quality Objectives near RRI
- SJR DWSC Flow Depends on
 - Reservoir Releases & Precipitation in SJR DWSC Watershed
 - Diversions of SJR & Tributary Water
- Key Issue for Violations of DO WQO:

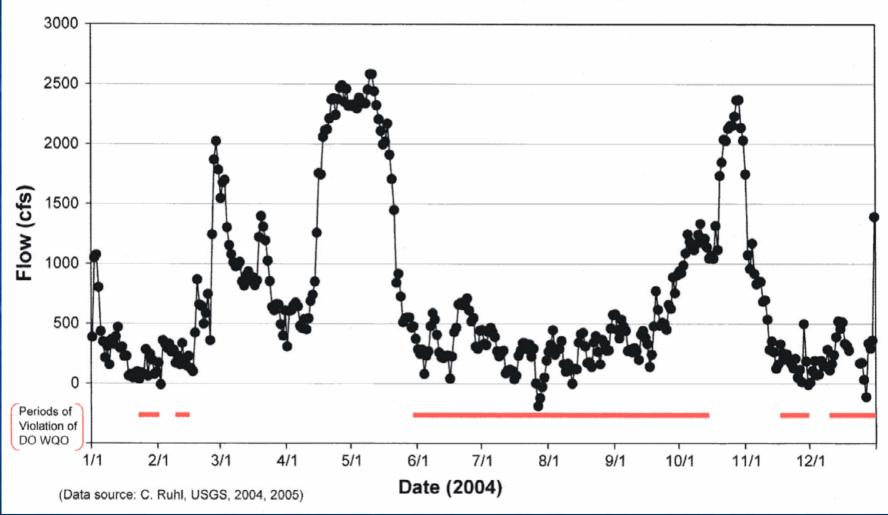
Amount of SJR Vernalis Water Drawn to Federal CVP (Tracy) & SWP (Banks) South Delta Pumps through HOR



2003 SJR DWSC Flow & DO WQO Violations RRI Monitoring Station



2004 SJR DWSC Flow & DO WQO Violations RRI Monitoring Station



Delta Flow Pattern as Influenced by Export Pumping



Current Plumbing of Delta

 CVP & SWP Export Pumps Draw ~ 8,000 – 12,000 cfs of Sacramento River Water to South Delta

- Transported through Central Delta via Old River & Middle River and
- Transported through Delta Cross Channel to DWSC at Disappointment Slough to Columbia Cut & Turner Cut
- Since mid-1990s, Flow of SJR at Vernalis Typically 1,000 – 2000 cfs during Summer/Fall
- SJR DWSC Water Mixes with Sacramento River Water by Turner Cut
 - Transported into Central Delta via Turner Cut
 - Mixture Transported to Middle River & to South Delta Export Pumps

Conclusions

 Each Time HOR Barrier Not in Place and closed, SJR Vernalis Water Drawn to CVP & SWP Export Pumps through South Delta
Leads to Violations of DO WQO in DWSC

 If Much of SJR Vernalis Water Is Allowed to Pass through DWSC to Turner Cut before Being Drawn South by CVP & SWP Pumps, Violations of DO WQO in DWSC Could Be Greatly Reduced (or Possibly Eliminated)

Would Reduce Cost of Oxygen Demand Control & Aeration

- Would Help Reduce Magnitude of Other Water Quality Problems Arising from City of Stockton Runoff/Discharges
- Would Not Adversely Affect South Delta Water Exports

Most of Water Being Exported Is Sacramento River Water

Will Tend to Increase Export of Salt from SJR Watershed

 Does Not Appear to Cause Low DO Problems in Central Delta Since Oxygen Demand Not Exerted in DWSC Is Diluted by Sacramento River Water at Turner Cut

Other Water Quality Impacts of CVP & SWP

 Presently, Water Quality Impacts of South Delta Exports Largely Focused on Drinking Water Issues
Ignoring Other Water Quality Impacts of Export Projects
South Delta Water Quality Problems Caused by CVP &

SWP

Low-DO Problems in South Delta Channels

- Poor Circulation Due to Barriers Needed to Try to Maintain Water Levels
- Excessive Growth of Algae
 - Fish Kills Caused by Low DO

Other Water Quality Impacts of CVP & SWP

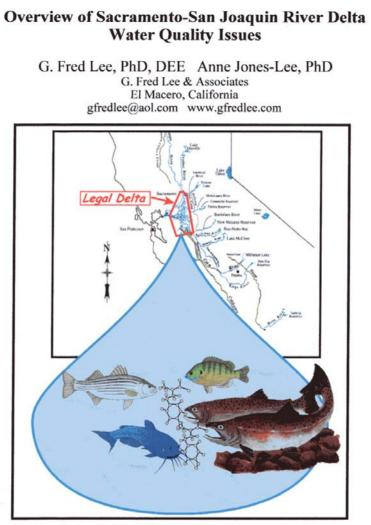
Impact on Existing Delta WQO Violations/Problems

- Toxicity to Fish, Zooplankton, Benthic Invertebrates, Algae Due to Currently Used Pesticides in Agricultural & Urban Areas
- Bioaccumulation of "Legacy" Organochlorine Pesticides (e.g., DDT, Dieldrin, Chlordane, Toxaphene) & Non-Pesticides (e.g., PCBs, Dioxins) That Are Threat to Human Health and Higher Trophic-Level Organisms
- Potentially Spread the Excessive Bioaccumulation of Mercury in Delta Edible Fish
- Reduced Primary Production in Central Delta Arising from Drawing Low-Nutrient Sacramento River Water to South Delta by Export Projects

Other Water Quality Impacts of CVP & SWP

- Loss of Chinook Salmon Home-Stream Signal in Upper San Francisco Bay & Western Delta during Fall, in SJR DWSC below Columbia Cut as Result of Export Projects' Drawing All San Joaquin River Watershed Water to Export Pumps.
 - Leads to Straying of Chinook Salmon from Home Stream for Reproduction
- Adverse Impacts of Low DO Problems in SJR DWSC & in South Delta
- Distribution of Heavy Metals (Copper, Lead, Cadmium, Selenium) in Water & Sediments – Impacts Aquatic Life
- Impacts of Excessive Salt/EC on Irrigated Agriculture & Domestic Water Supplies
- Distribution of Excessive TOC/DOC That Impacts Domestic Water Supply Water Quality
- Influences Distribution of Pathogens & Pathogen Indicators That Influences Contact Recreation Safety

303(d)-Impaired Channels in Delta Impacted by CVP & SWP Exports



Adapted in part from images in SJRGA (2000)

June 22, 2004

Available on the internet at: http://www.members.aol.com/apple27298/Delta-WQ-IssuesRpt.pdf

HR 2828 Water Supply, Reliability, and Environmental Improvement Act

HR 2828, states,

"D) PROGRAM TO MEET STANDARDS-

(i) IN GENERAL- Prior to increasing export limits from the Delta for the purposes of conveying water to south-of-Delta Central Valley Project contractors or increasing deliveries through an intertie, the Secretary shall, not later than 1 year after the date of enactment of this Act, in consultation with the Governor, develop and initiate implementation of a program to meet all existing water quality standards and objectives for which the Central Valley Project has responsibility."

How Will This Requirement Be Implemented?

 Should Address All WQO Violations in Delta Impacted by Exports

San Joaquin River **Deep Water Ship Channel Low DO Problem and Its Control** G. Fred Lee, PhD, DEE and Anne Jones-Lee, PhD G. Fred Lee & Associates El Macero, CA Characteristics of SJR DWSC Low DO Problem Occurrence of Low DO Cause of Low DO & Sources of Oxygen Demand Factors Influencing Low DO Management Approaches **Recommended Approach** (Presented at SETAC World Congress Portland, OR, November 2004, Updated December 2004)

For Review of SJR DWSC Low-DO Problem

See Lee, G., F., and Jones-Lee, A., "San Joaquin River Deep Water Ship Channel Low DO Problem and its Control," PowerPoint Slides Presented at SETAC World Congress, Portland, OR, November 2004. Updated December (2004) http://www.members.aol.com/annejlee/LowDOSumm aryDec2004.pdf **Further Information** Consult Website of Drs. G. Fred Lee and Anne Jones-Lee



http://www.gfredlee.com

www.gfredlee.com

Publications on:

- Landfills-Groundwater Quality
- Surface Water Quality
- Hazardous Chemical Sites
- Mine Waste Impacts
- Contaminated Sediment
- Domestic Water Supply
- Excessive Fertilization
- Reclaimed Wastewater
- Watershed Studies San Joaquin River Watershed & Delta
- Stormwater Newsletter