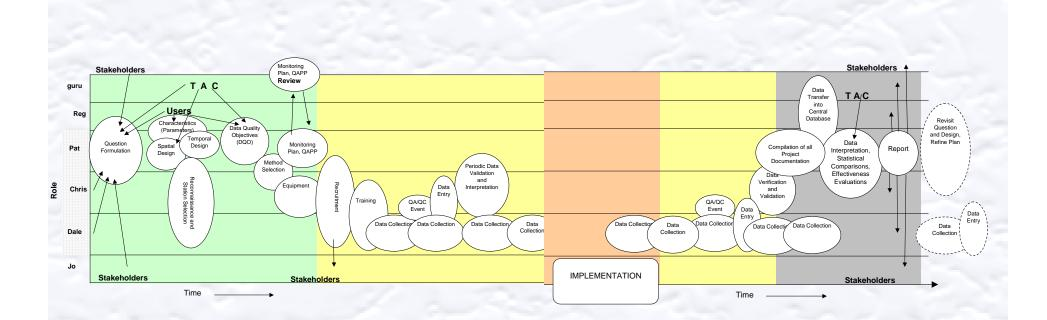
Which Trail-Mix piece has the highest concentration of sugar ?Did you... Pick at Random?First sort by Type (stratify), then random?Try one of each, in sequence, systematically?Picked what you fancy right now, anecdotally?

Did you stay away from the coconut flakes 'cause you don't like 'em anyway (are we being judgmental here...?) or are you directing your choice because you know something I don't?

#### Designing an Environmental Monitoring Project

#### Revital Katznelson State Water Resources Control Board



# Egg Race poster

### **Session Overview**

Tasks, roles, and responsibilities


Question/hypothesis

Sampling Design (what where when)

DQOs, MQOs, WQOs, PBMS....

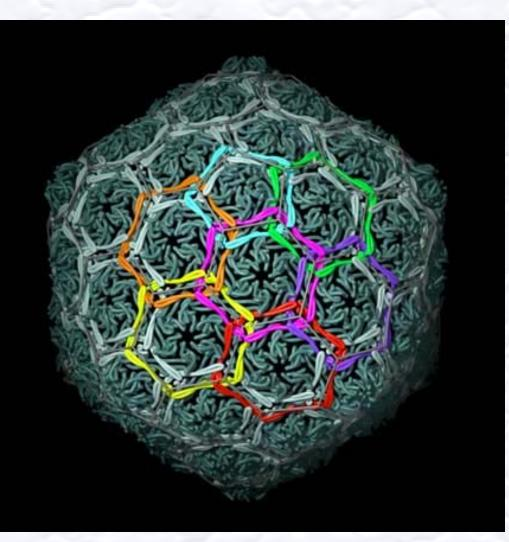
# Read

When you start thinking about your monitorin g question



# Collaboration

Hopefully started at the conceptual proposal phase!



Is your Question specific enough?

Example: What are the major sources of sediments and which sources are a result of human activities and which ones can be fixed?

SEPARATE The Questions "If your green peas are always wrinkled and your yellow peas are always smooth, you are not separating the variables!"

(after Gregor Mendel, 1860)

SEPARATE The Variables

SEPARATE The Variables

#### Parameter Package

"If you measured 7 mg/l of dissolved oxygen in your Station, it could be very good or very bad, but I cannot tell if I do not have information about flow".

"Never try to assess ammonia toxicity if you do not know the pH"



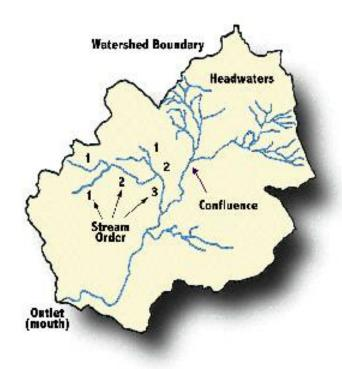
#### Enhance

Make the value of your resources higher by combining your data with data collected by others in your watershed

Apply Sampling Design Principle when you decide...

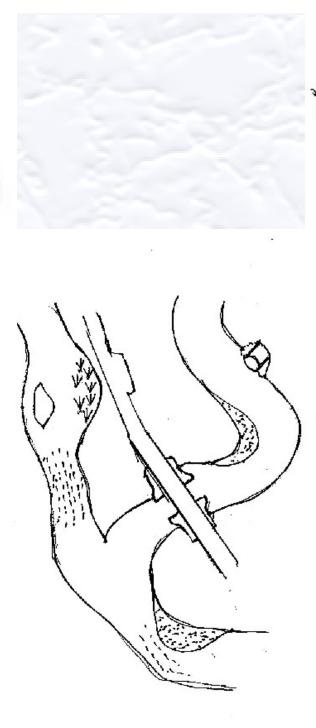
Where to monitor Station selection within Watershed, stream channel, or water column

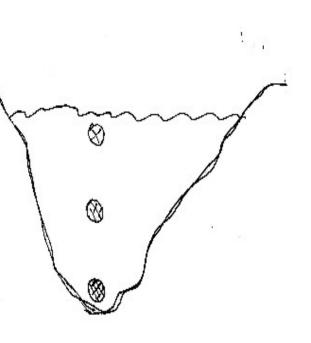
When to monitor Timing of sampling within seasons, hours of the day, or point in special events




# Spatia

Scale

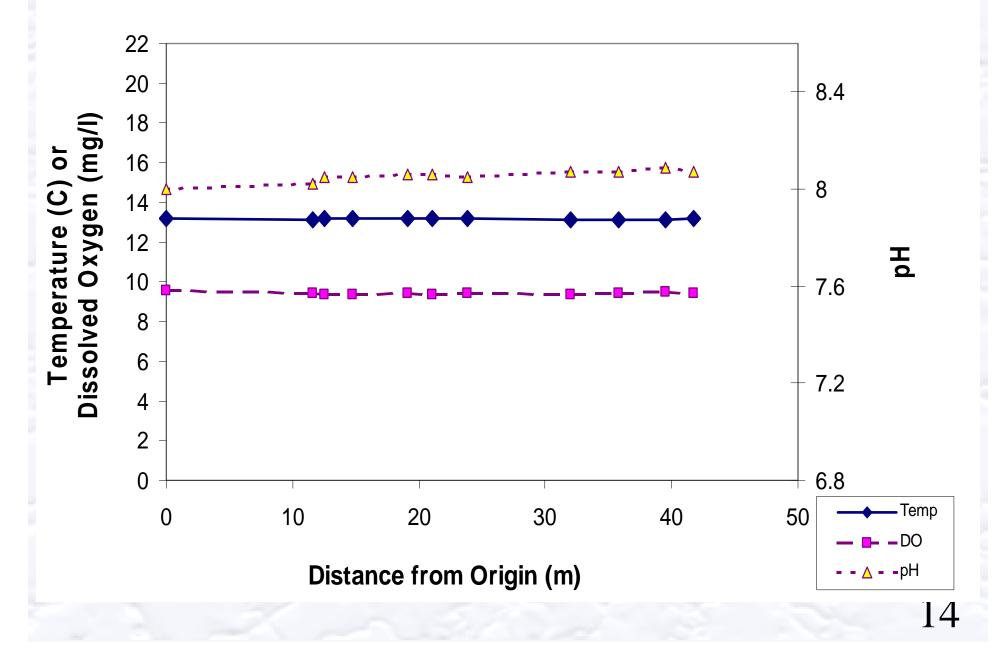




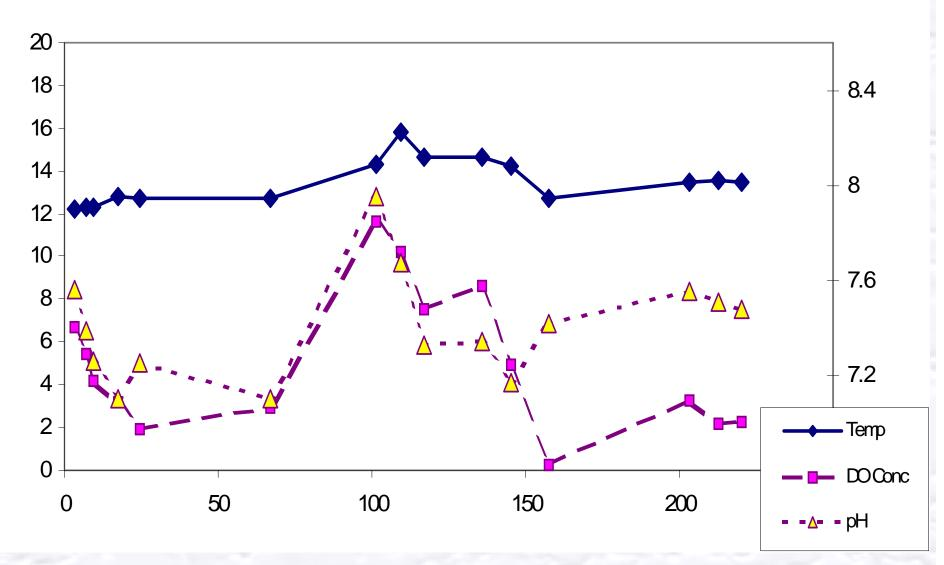




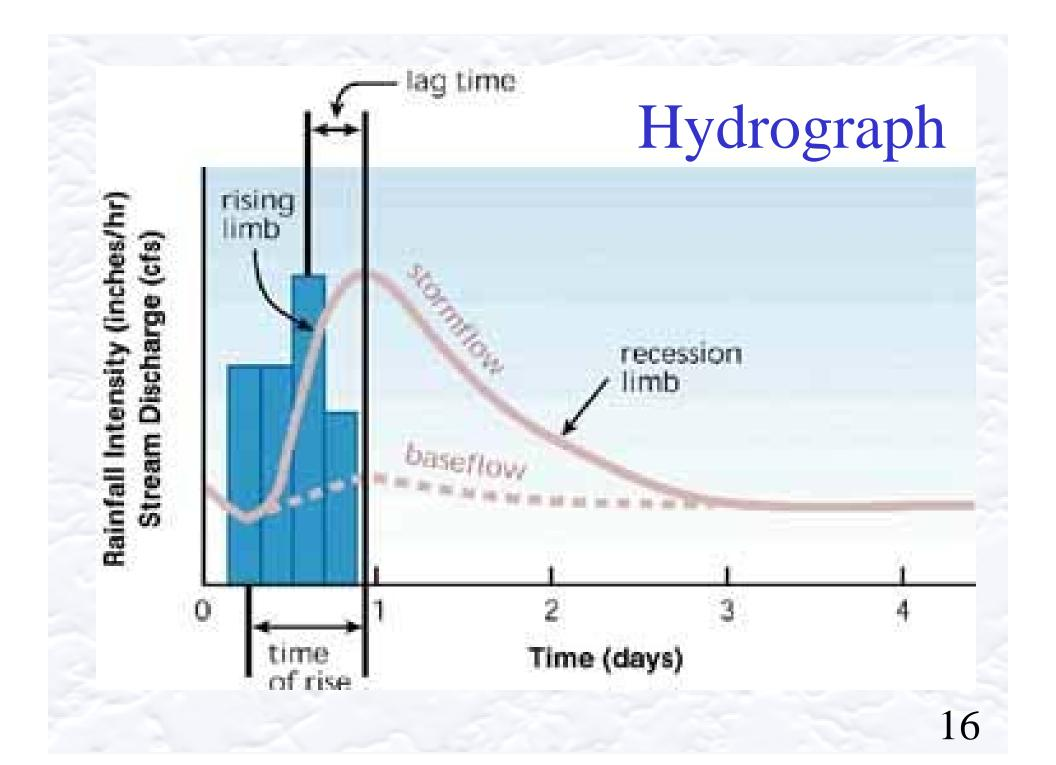




#### 5/17/03 09:30-10:30 San Leandro Creek SLE045



15

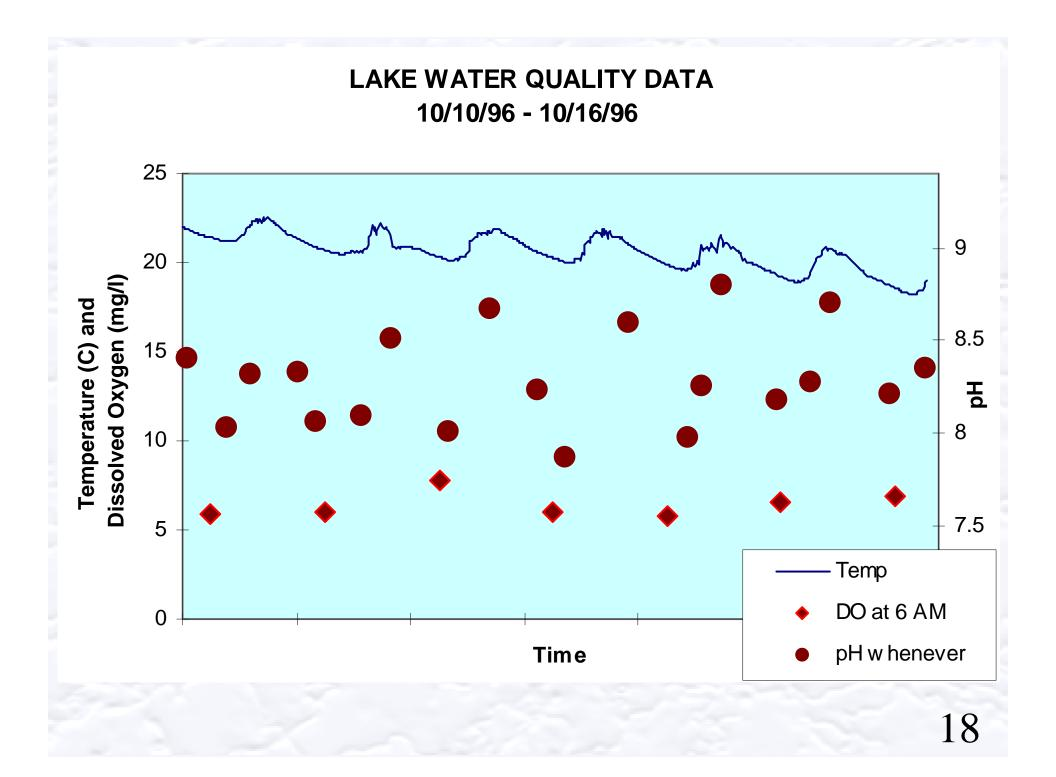


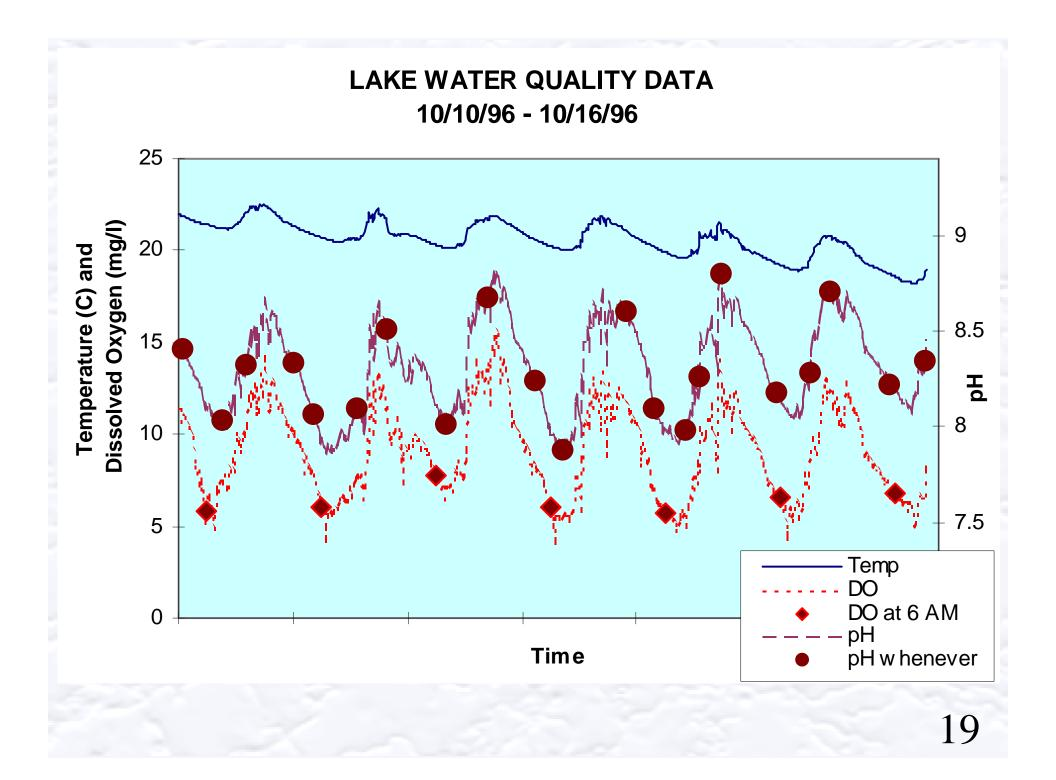
# Separate the Conditions

Examples: Dry versus wet weather;

Low versus high flow (seasonal);

Worst-case versus best-case versus "normal" (whatever that is) SEPARATE The Conditions





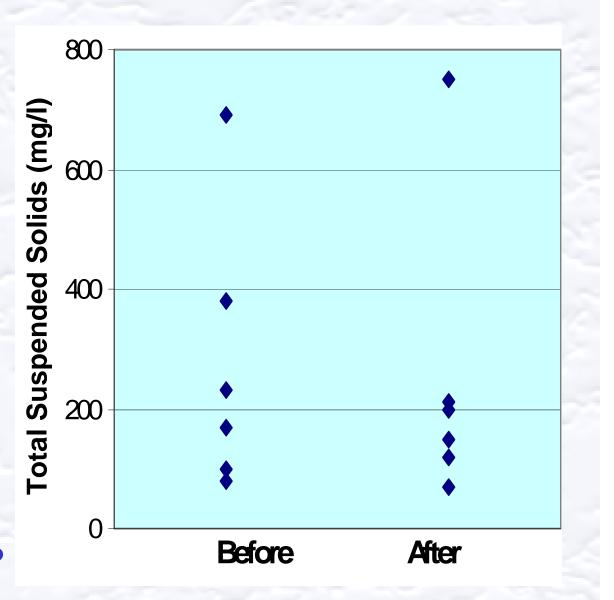
Communicate Your Intent **Characterization?** Worst case scenario? **Effectiveness Evaluation?** Your study design **Directed**? Random? Systematic?

### **Comparisons:**

Before vs After Problem: 'Conduit Memory'

Paired Watershed Problem: Hard to find match and/or to stagger implementation Think about the end of the road

Question: Is there a significant reduction in sediment load after the MM implementation?



Power Analysis **Example: Based** on inherent variability, determine how many samples are needed to show statistically significant change



# **Communicate** More

How many samples? What frequency? How will you assess inherent variability? What's your optimal design?

# Juggle

The "What" "Where" "When" To fit your budget

#### Data Quality Objectives (DQOs)

"Statements about the level of uncertainty that a decision maker is willing to accept in data used to support a particular decision" (USEPA 1998)

Subgroup: Measurement Quality Objectives (MQOs) Statements about the extent of measurement error and uncertainty that we can tolerate and still be able to answer the study question

# DQOs

WQOs

Statements about the desired quality of the

Statements about the desired quality of the

DATA

WATER

Water Quality Benchmarks (a generic name for Water Quality Objectives, Goals, Standards, Targets, Limits, Criteria, etc.)

Statements about the concentrations thought to be harmless to aquatic life or human health. Example: RBs' Basin Plan dissolved copper acute Water Quality Objective for protection of aquatic life.

#### Data Quality Objectives (DQOs)

Representativeness Completeness Comparability

Subgroup: Measurement Quality Objectives (MQOs)

Accuracy, precision, sensitivity in terms of resolution and detection limits, and sample integrity

# **Developing DQOs**

Ecological significance at critical range
Comparisons to WQ benchmarks
Load assessment

SWAMP DQOs: Good enough for all regulatory purposes

# SWAMP MQOs for accuracy of field measurements

Dissolved Oxygen +/- 0.5 mg/l Specific Conductivity +/- 5% Temperature +/- 0.5 C pH +/- 0.5 C units Measurement Method Selection Will it achieve MQOs?

Performance Based Method System (PBMS): the proof is in the pudding.





Assemble a Monitoring Plan (The five W's and the H, Plus the inevitable) "Admin" Why? Who? What, Where, and When? How? **Quality Assurance** Data analysis & reporting

# **Compile QAPP**

Use traditional EPA 24 elements, e.g., SWAMP template, if needed

### Get Feedback!

Use the Planning Documents review process to communicate with experts and to consult your gurus

# Recruitment



# Training (Awareness)

Awareness of error
Attitude
Personal Responsibility

# Training (Skills)

# Everything else



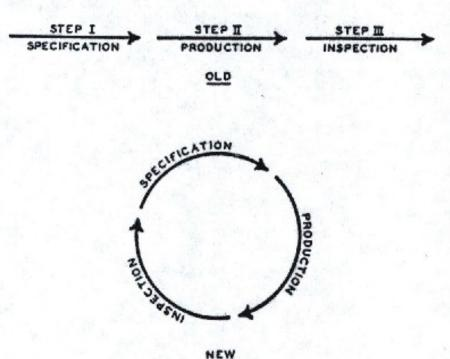
# Finally.... Monitoring



# Quality Control: Do The Loop

Control = Specification, Production, Inspection.





# Implementation

41



# Implementation

# **Session Overview**

Tasks, roles, and responsibilities

Question/hypothesis

Sampling Design (what where when)

DQOs, MQOs, WQOs, PBMS....

#### **Desired** Outcome

Wish I could give you the magic bullet for designing a fully blown Monitoring Project... but all I can hope for is....

A bit of Confusion Abatement

Understanding need for consulting technical experts

Being able to separate the variables