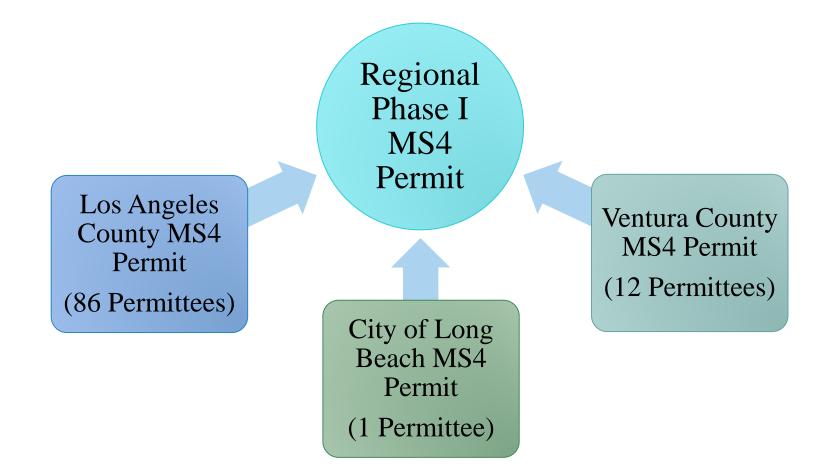
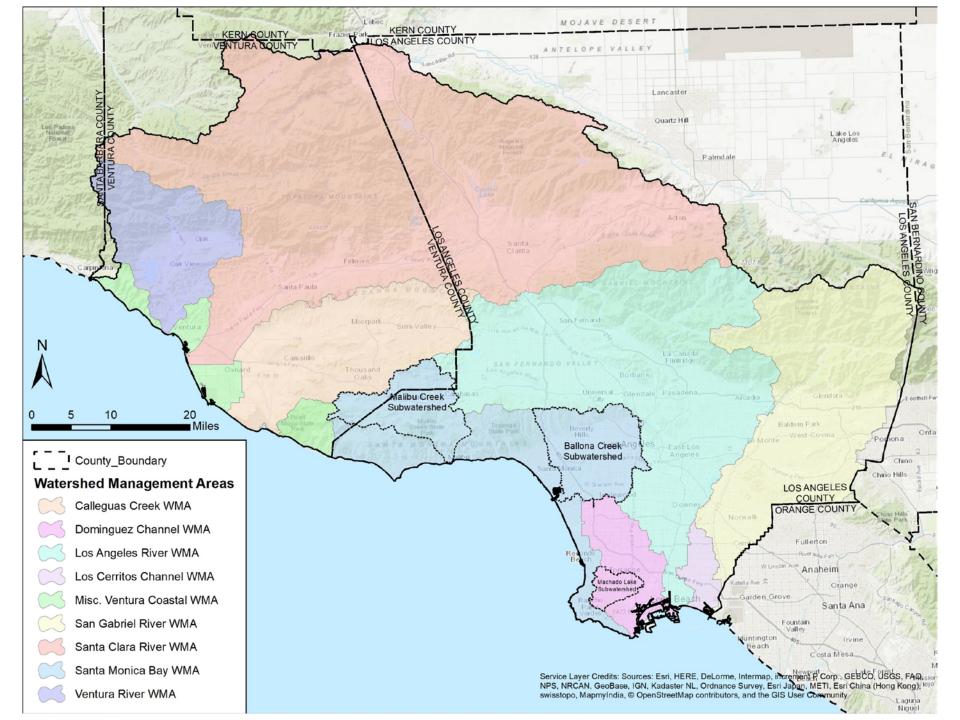


Regional Phase I MS4 Permit Issuance Workshop # 4

Implementation Costs and Funding Strategies Item # 14 April 11, 2019

Regional Phase I MS4 Permit





Anticipated Permit Process Timeline





New/revised TMDLs since the issuance of the previous permits



Statewide Trash Amendment provisions Proposed Requirements in the Regional Phase I MS4 Permit



Provide Ventura County MS4 permittees the option to develop a Watershed Management Program



Submit monitoring data to the California Environmental Data Exchange Network (CEDEN).

¥= ¥ Reporting requirements will clearly define reporting periods.



Direction on cost tracking and reporting.

Proposed Requirements in the Regional Phase I MS4 Permit

E		
E		

Annual Report Form as an Attachment



Board's Cost Considerations

State Funding Sources

Funding Source	# of Projects	\$ Awarded (million)	
Proposition 1	12	42.5	
Proposition 40	1	1	
Proposition 50	1	1.3	
Proposition 84	13	20	
Clean Beach Initiative	3	4	
Caltrans	5	78	
Total	35	146.8	

LA County Cost Analysis

- •Cost analysis by PG Environmental, USEPA Contractor
- •Includes all 85 cities within LA County (excludes County of LA and LACFCD)
- •Fiscal Years 2012/2013 2016/2017
- •Cost analysis is based on Permittees' reported costs in their annual reports

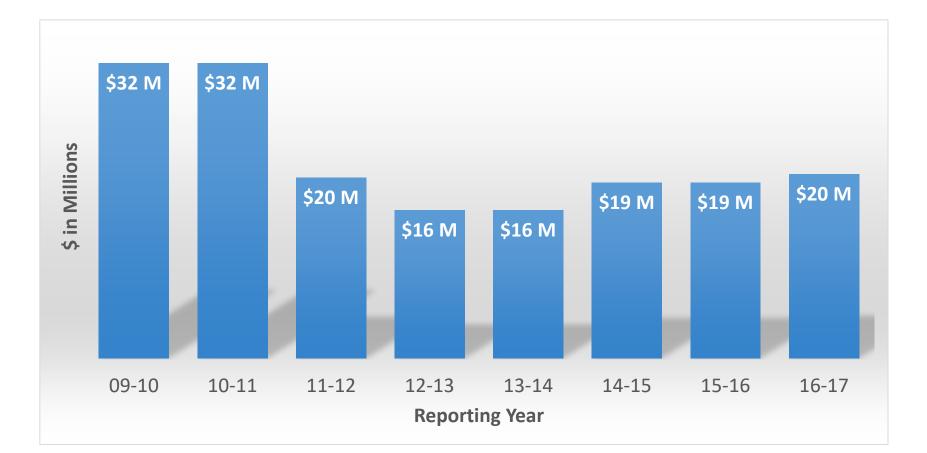
- •Permittees ranked by:
 - Area
 - Population
 - Annual average costs
- •Top 20:
 - Lakewood
 - Inglewood
 - Pasadena
 - Culver City
 - La Verne

LA County Cost Analysis on Select Cities

Permittee	Average Annual Cost (\$millions/year)	EWMP/WMP Annual Estimate (\$millions/year)	Number of TMDLs Applicable to Permittee
Culver City	\$3.5	\$40.7	10
Inglewood	\$8.1	\$26.6	9
La Verne	\$3.6	\$8.6	2
Lakewood	\$6.9	\$10.5	7
Pasadena	\$16.6	\$15.6	4

Table above is based on Fiscal Years 2012/2013 through 2016/2017

Ventura County MS4 Permit Implementation Costs



Cost Reporting

•Current Annual Report format for reporting costs is insufficient.

- Disparity noted in Permittee cost reporting
- Uncertainty on whether reported costs are solely MS4 permit implementation costs or include non-MS4 permit implementation costs
- Vague cost categories

Evolving Cost Estimates

•Program costs estimates may change during implementation:

- Rio-Hondo/San Gabriel River EWMP
- LA River Upper Reach 2 WMP

Workshop Notice Process







EMAIL VIA 3 MS4 LYRIS LISTS EMAIL TO PERMITTEES EMAIL TO ELECTED OFFICIALS

Order of Speakers

- •James Nachbaur, State Water Board
 - Cost reporting guidance
- •Erik Porse, California State University, Sacramento
 - Costs of stormwater utility program management
- •Matt Frary & Paul Alva, Los Angeles County
 - Availability of Measure W funds and the costs of MS4 permit implementation
- •Multiple Speakers, Ventura County
 - Current MS4 permit implementation costs and funding sources
- •Richard Watson and John Hunter, LSGR & LCC WMP Groups
 - Costs of planning, designing, and constructing water capture projects and the financing challenges even with Measure W
- •Kelsey Jessup, Nature Conservancy
- •Permittees/Stakeholders/Interested Persons